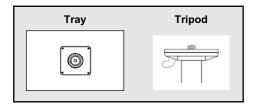
PENGAD LAPTOP COMPUTER STAND INSTRUCTIONS

Set Includes:

- · 1 Tripod Stand with Leatherette Carry Bag
- 1 Non-Skid 11" x 13" Laptop Tray

Tray Installation:

Simply thread the tray onto the tripod, turning until just a few clicks are heard and you feel slight resistance. **DO NOT OVERTIGHTEN!** Finger-tight is sufficient. Tightening beyond this point may make removal difficult.

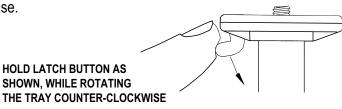


To Remove Tray:

With the tripod sitting on the floor, hold the release button as shown while rotating the tray counter-clockwise.

Be sure that the teeth of the latch mechanism remain disengaged while the tray is turning.

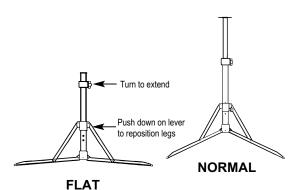
If the tray does not rotate easily, please make sure your finger is correctly SHOWN, WI THE TRAY OF THE TRAY OF TRAY OF



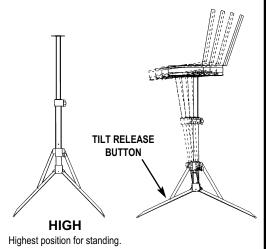
Tripod Instructions



Gently push legs down until they click into position. All three legs will move together



Legs are almost flat to the floor.



1-800-631-6989 • Fax: 1-800-631-2329 sales@pengad.com • www.pengad.com



Supplies for the Legal Professional

H-204-B 5/10

Additional Products

Tilt & Non-Tilt Tripods

Constructed of anodized aluminum, our tripods are lightweight. Tilt tripods adjust to three tilt positions to minimize the fatigue associated with stenotyping. The positive locking mechanism on these tripods prevents them from collapsing or pinching your fingers like other tripods.

Tilt Tripod

For seated court reporters of any height or for court reporters 5'8" or shorter who stand. Weight 1.3 lbs. Positions machine from 12 11/16" to 32" in height.

Item Code

Stentura™/Flash™ Cybra®/Mira® /Stylus

SS-T10S

Other writers

SS-T10R

Hi Bench Tilt Tripod

For standing court reporters of any height or for court reporters 5'8" or taller who are seated. Weight 1.6 lbs. Positions machine from 183/4" to 405/8" in height.

Stentura™/Flash™

Cybra®/Mira® /Stylus SS-T20S Other writers SS-T20R

Non-Tilt Tripod

Positions machine from 12 11/16" to 32" in height. Weight 1.3 lbs.

Stentura™/Flash™

Cybra®/Mira® /Stylus SS-TR1S

Other writers SS-TR1R

Laptopper

Designed to hold the new "netbooks" and other compact, lightweight laptop computers

- · Includes non-skid 9-5/8" x 12" tray, height adjustment bar and clamp bar.
- · Clamps easily onto your tripod, either to the left or the right of your writer.

· Item Code: SS-LAPT





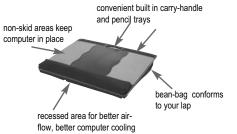
THREE POSITION

TILT BUTTON

BeanBag Laptop Table

The rigid, non-skid, molded top offers support for your laptop while the bean bag base conforms to your lap. Measures 183/4" x 141/2" x 33/4"

Item Code: SS-BBT



Steno Rest

Fits Stentura, Flash and Stylus writers. Provides a comfortable and convenient "resting place" for hands/arms during pauses and other periods when you are not writing. Fully adjustable. Instantly connects to any tripod. Compact unit is ultra-light-weight. All black color complements any steno machine.



· Item Code: SS-SWS

SideKick Holder w/Tray

The SideKick clamps onto your tripod and the non-skid 91/2" x 12" tray top gives you an additional work surface for papers, mouse, exhibit labels, etc. It can be adjusted vertically and horizontally.

· Item Code: SS-CSKT



Metal Paper Tray

Our lightweight metal paper tray for Stentura™/Flash™ writers is virtually unbreakable.

• Item Code: SS-MTP



1-800-631-6989 • Fax: 1-800-631-2329 www.pengad.com sales@pengad.com

